PLA Series CEILING CASSETTE SYSTEM





The PLA Large Capacity Cassette Series with advanced 4-way airflow features and independent vane control, provides indoor comfort in a sleek unobtrusive design. Perfect for larger residential rooms or office spaces.

Key Features



Next-Generation R32 Technology

PLA Ceiling Cassette Systems feature the latest in super-efficient and more environmentally friendly R32 refrigerant. With a global warming potential that is 30% lower compared to older refrigerants such as R410A, next generation R32 refrigerant has a much lower environmental impact. Furthermore, zero ozone depleting R32 is easier to reuse and recycle.



3D i-See Sensor*

The PLA Series comes standard with 3D i-See Sensor Technology. The 3D i-See Sensor works to detect the floor temperature and how many people are present in the room, automatically switching to the optimal operating mode. With a total of eight sensors which rotate a full 360° in three minute intervals, it is able to detect people's position in the room to provide direct or indirect airflow as preferred.



Wide Airflow

PLA Series Cassettes utilise wide-angle outlets to distribute airflow to all corners of the room, ensuring the room is cooled/heated in an even manner. Both horizontal airflow and fan speed have been reduced by 20% compared to conventional models, contributing to increased comfort for occupants.



Fresh Air Intake

A duct opening is provided in the main body making it possible to bring fresh air in directly, where it can then be heated to provide clean, refreshing comfort.



Independent Vane Direction Setting (P Series Outdoor Only)

With the ability to independently control each vane's airflow pattern, PLA Series Cassettes are perfect for both residential and office/commercial environments.

Mr.SLIM



PLA-M71EA2

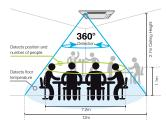
Heating Capacity: 8.0 kW | Cooling Capacity: 7.1 kW


PLA-M100EA2 Heating Capacity: 11.2 kW | Cooling Capacity: 10.0 kW

PLA-M125EA2 Heating Capacity: 14.0 kW | Cooling Capacity: 12.5 kW*

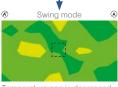
PLA-M140EA2

Heating Capacity: 16.0 kW | Cooling Capacity: 13.5 kW *Deluxe Outdoor Unit Values





Temperature gap with uneven temperature distribution



Temperature gap is decreased and room is warmed uniformly



Conventional model



Standard or Deluxe Outdoor Units

The Standard Range of outdoor units, available in 10.0kW and 12.5kW, are the ideal economical solution for buildings or homes where extended pipe runs are not necessary. The Deluxe Outdoor Unit offers longer pipe runs, slightly lower Sound Pressure Levels and extended guaranteed heating down to -20°C.



Auto Fan Speed Mode

The fan speed on PLA Series Cassettes is adjusted automatically, maintaining a comfortable environment at all times. At the start of operation, a high fan speed achieves quick heating/cooling of the room. Once the desired temperature is reached, the fan speed is reduced for stable, more efficient heating/cooling and greater comfort.



Wired or Wireless Control Options

Deluxe PAR Weekly Controller

• This attractive full dot liquid crystal display incorporates a large backlit screen and simple menus for easy operation. Set up to 8 temperature and airflow patterns per day for seven days, allowing you to reduce your energy consumption when needed, saving you both time and money.

Deluxe Wireless Weekly Controller

• With a backlit screen for easy viewing, and advanced feature controls exclusive to the PLA Series, including 3D i-See Sensor and individual vane settings, the Deluxe Wireless Controller offers the ultimate in customised comfort.



Optional Automatic Elevating Grille*

An Automatic Grille Lowering Function capable of stopping at eight different heights is available to simplify filter maintenance.

- The packaged elevating (up/down) controller in the grille (PLP-6EAJE) is compatible with both PUZ Series or SUZ Series Systems.
- The Wired PAR Remote Controller includes the Automatic Grille Lowering Function. This function is only available when the indoor unit is connected to the PUZ Series outdoor unit.
- PLA equipped with the Automatic Elevating Grille (PLP-6EAJE) are compatible with wired and wireless controllers. Controllers ordered separately.



Optional Wi-Fi Control: Enhance Comfort, Maximise Efficiency

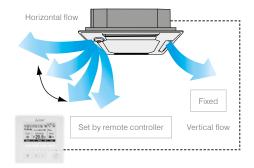
Upgrade your system with optional Wi-Fi Control. Make real-time adjustments on-the-go, no matter where you are via remote access. Optimise energy efficiency with smart scheduling and customisable zone/room control.



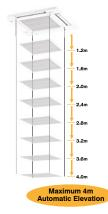
Optional 3D Harmony Upgrade*

Upgrade to the new PLA 3D Harmony Cassette range for the ultimate in comfort, by delivering 360° airflow in conjunction with Mitsubishi Electric's unique 3D i-See sensor.

The 3D Harmony Series eliminates draughts and short-cycling by offering more uniform airflow distribution, while also being fully customizable to accommodate any room layout and occupant position. Ideal for larger residential rooms and office spaces.













Wired Black Grille Option*

In addition to the Wired and Wireless grille options in Pure White, a Wired option in Black is available. The Wired grille in Black will have the same sleek bevelled design as the Wired and Wireless White colour options.

* Black Wired Grille does not include 3D i-See Sensor functionality. Not compatible with Optional Automatic Elevating Grille or Optional 3D Harmony Upgrade.



Specifications: PLA Ceiling Cassette Series

REFRIGERANT		R32														
INDOOR UNIT			PLA-M71EA2			PLA-M100EA2			PLA-M125EA2			PLA-M140EA2				
OUTDOOR UNIT			SUZ-M71VAD		PUZ-ZM71VHA2		PUZ-M100VKA		PUZ-ZM100VKA2		PUZ-M125VKA		PUZ-ZM125VKA2		PUZ-ZM140VKA2	
Function		Cooling	Heating	Cooling	Heating	Cooling	Heating	Cooling	Heating	Cooling	Heating	Cooling	Heating	Cooling	Heating	
Capacity (min.–n	nax.)	(kW)	7.1 (2.8- 8.1)	8.0 (2.6- 10.2)	7.1 (3.3- 8.1)	8.0 (3.5- 10.2)	10.0 (4.0- 10.6)	11.2 (2.8- 12.5)	10.0 (4.9- 11.4)	11.2 (4.5- 14.0)	12.0 (5.8- 13.0)	14.0 (4.1- 15.0)	12.5 (5.5- 14.0)	14.0 (5.0- 16.0)	13.5 (6.2- 15.3)	16.0 (5.7- 18.0)
Power Input		(kW)	1.87	2.17	1.78	2.03	2.88	2.98	2.43	2.94	3.46	3.85	3.55	3.58	3.93	4.48
Rated EER/COP		3.79	3.68	3.98	3.94	3.47	3.75	4.11	3.80	3.46	3.63	3.52	3.91	3.43	3.57	
Rated AEER/ACOP		3.73	3.63	3.83	3.80	3.36	3.64	3.95	3.68	3.38	3.55	3.42	3.80	3.34	3.49	
Power Supply		230V, Single-phase, 50Hz														
Airflow		m³/min	16-17-19-21				19-23-26-29				21-25-28-31			24-26	24-26-29-32	
		L/S	267-283-317-350			317-383-433-483			350-417-467-517			400-433-483-533				
Indoor Sound Pressure Level		(dB)	28-30-32-34			31 - 34 - 37 - 40			33 - 37 - 41 - 44			36-39-42-44				
	Height	(mm)	Unit: 258, Panel: 40			Unit: 298, Panel: 40										
Dimensions (indoor)	Width	(mm)	Unit:840, Panel: 950			Unit: 840, Panel: 950										
(110001)	Depth	(mm)	Unit:840, Panel: 950			U				Unit: 840, Panel: 950						
Weight (indoor) (kg)		Unit: 21, Panel:5			Unit: 24, Panel: 5			Unit: 27, Panel: 5								
Refrigerant Piping Max. Length/		th/Height	30/30 50/30		55 ,	30	75 / 30		55 / 30 75 ,		/ 30					
	Cooling	(°C)	-5(-15*) ~ 52			-15	- 46	-5(-15*	-15*) ~ 52 -15 ~ 46		-5(-15	*) ~ 52				
	Heating	(°C)	-15 ~ 24 -20 ~ 21		-15	~ 21	-20	~ 21	-15	~ 21		-20	~ 21			

Outdoor Unit Specifications

OUTDOOR UNIT		SUZ-M71VAD	PUZ-ZM71VHA2	PUZ-M100VKA	PUZ-M125VKA	PUZ-ZM100VKA2	PUZ-ZM125VKA2	PUZ-ZM140VKA2		
External Finish		Munsell 3.0Y 7.8 / 1.1								
Power Supply		Single-phase, 50Hz, 230V								
Compressor Output	Compressor Output (kW)		1.30	1.5 2.5						
Airflow (Cooling/Heating)	m³/min(L/S)	50.1 (835)	55 (915)	79 (1317)	86 (1433)	110 (1831)	120 (1996)		
Sound Pressure Level (Cooling/Heating)	(dB)*2	49 / 51	47 / 51	52 / 54	54 / 56	49 / 51	50,	52		
Sound Power Level	(dB)	68	67/70	71 / 72	72 / 74	69 / 69	70 / 70	70 / 71		
Dimensions (H x W x D) (mm)		880x840x330	943x950x330	981x1050x330+40		1338×1050×330				
Weight	Weight (kg)		70	76	84	114				
Piping Length (Chargeless/ Max.) (m)		7/30	30 / 50	30 / 55		30 / 75				
Protection Device		-	-	Comp. surface thermo, HP Switch		HP switch,Shell thermistor, over current detection, thermal protector				
Breaker Size (A)		20	25	32		32		40		

Amount of Required Refrigerant (R32:kg)

PIPING LENGTH	FACTORY CHARGED (kg)	ADDITIONAL CHARGE (kg)							
PIPING LENGTH	7m	10m	15m	20m	25m	30m			
SUZ-M71	1.45	0.12	0.32	0.52	0.72	0.92			
PIPING LENGTH	30m	40m	50m		60m	75m			
PUZ-ZM71	2.80	0.40	0.80		-	-			
PUZ-ZM100/125/140	4.00	0.40	0.80		1.20	1.80			
PUZ-M100	3.10	0.40	0.80	0.80 -		-			
PUZ-M125	3.60	0.40	0.80		-	-			

Refrigerant Piping

CAPACITY	BETWEEN INDOOR A	ND OUTDOOR UNITS		THICKNESS (mm)	
CAPACITY	MAX. HEIGHT DIFFERENCE (m)	MAX. PIPING LENGTH (m)	PIPE SIZE OD (mm – in.)		
SUZ-M71	30	30	Liquid: Ø 9.52 – 3/8"	t 0.8	
302-1071	30	30	Gas: Ø 15.88 – 5/8"	t 1.0	
PUZ-ZM71	30	50	Liquid: Ø 9.52 – 3/8"	t 0.8	
P0z-zivi71	30	50	Gas: Ø 15.88 – 5/8"	t 1.0	
DUZ M400/405	30	55	Liquid: Ø 9.52 – 3/8"	t 0.8	
PUZ-M100/125	30	00	Gas: Ø 15.88 – 5/8"	t 1.0	
DUT 71400/405/440	30	75	Liquid: Ø 9.52 – 3/8"	t 0.8	
PUZ-ZM100/125/140	30	70	Gas: Ø 15.88 – 5/8"	t 1.0	

* With optional air protection guide.

*2 Sound pressure measurements were conducted in an anechoic chamber. The actual noise level depends on the distance from the unit and the acoustic environment.



Black Diamond Technologies and Mitsubishi Electric – an Exclusive Partnership Since 1981

The Mitsubishi Electric Product Range has been exclusively distributed by 100% locally owned and operated Black Diamond Technologies Limited for over 40 years in New Zealand.

The combination of an internationally trusted brand with the comfort of a locally owned and operated company means that you will always get the best products, the best local service and the best local support.

Based in Wellington with a further 4 support offices throughout New Zealand, Black Diamond Technologies Limited is here to help.

Our Vision – Creating New Zealand's Sustainable Future

Black Diamond Technologies Limited in partnership with Mitsubishi Electric, strives to develop and introduce new technologies for New Zealanders that will make our lives more comfortable while also creating a greener tomorrow.

Our Nationwide Trained Specialist Installation Network

Mitsubishi Electric Heat Pumps are installed through an extensive network of trained specialist dealers. This ensures you are supported with a superior level of product and installation quality.

Our Comprehensive 5 Year Warranty

Peace of mind is assured with your choice of Mitsubishi Electric Heat Pumps – supported by a comprehensive 5 year parts and labour warranty.

For more information please visit our website or call our Customer Service Team. www.mitsubishi-electric.co.nz | 0800 784 382



Black Diamond Technologies Limited



Exclusive New Zealand Partner Since 1981



PUBLISHED OCT 2024

PLEASE LOOK AFTER THE ENVIRONMENT AND RECYCLE



100%