

HAND DRYER

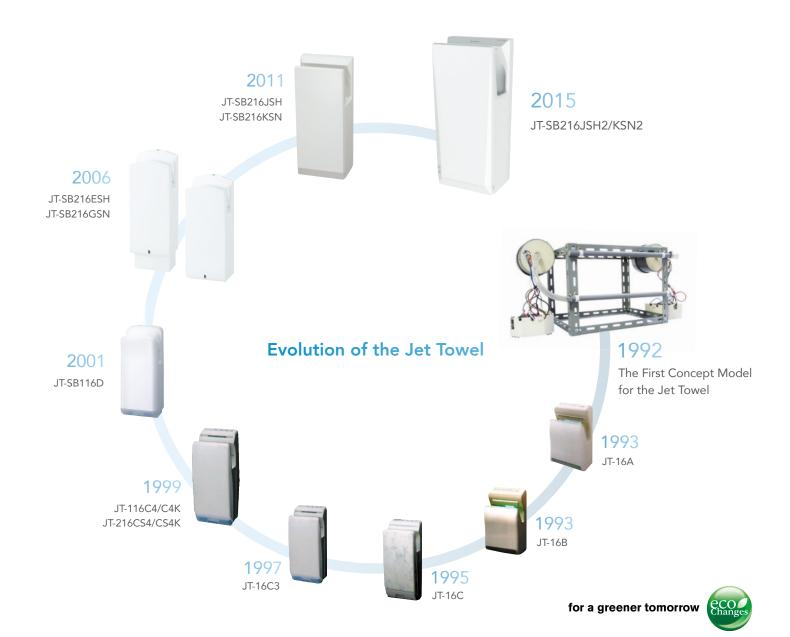
itsubishi lectric uality

Jet Towel

Mitsubishi Electric is the original inventor and pioneer of the modern high-speed hand dryer since 1993.

In 1992, new advances in compact DC brushless motor technology were developed at the Nakatsugawa Works, a Mitsubishi Electric factory located in Central Japan. While thinking of applications for the new motor, engineers came up with the novel idea of using high-powered jets of air to

rapidly blow water off of the hands instead of relying on evaporation like conventional electric dryers. As a result, the Jet Towel was officially released in 1993 and hand drying has not been the same ever since.




Choose the Jet Towel for an authentic, premium high-speed hand dryer

World's **First**

Open-Side Design Dual-Jet Drying

> For speedy and easy hand drying.



Original Technology

Wave Nozzle **Ultra-quiet operation**

A patented wave nozzle developed from fluid control technology minimizes sound-causing turbulence.

*Jet Towel Slim series hand dryer; Released in September, 2010; Based on in-house research



Upper and Lower Sensor Operation

Comfortable use

Two sensors automatically detect the insertion and withdrawal of hands for smooth and reliable hands-free operation.

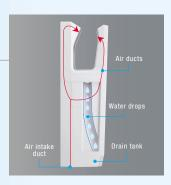
*Jet Towel Slim series hand dryer; Released in February, 1993; Based on in-house research



Separated Air Intake Hygienic design

The air intake duct is located separately from the water drainage duct to prevent the intake of water.

*Jet Towel Slim series hand dryer; Released in November, 1993; Based on in-house research



Model Line Up

New 9th generation dual-nozzle flagship model

Jet Towel Slim

with heater

JT-SB216JSH2 White / Silver / Grev

w/o heater

JT-SB216KSN2 White



Compact but powerful, with a protective metal cover

Jet Towel Smart

with heater JT-S2AP

White / Silver

A heater-less version of the Jet Towel Smart, with a highly durable plastic cover

Jet Towel Smart Lite

w/o heater JT-S2A





MITSUBISHI ELECTRIC CORPORATION

HEAD OFFICE: TOKYO BLDG., 2-7-3 MARUNOUCHI, CHIYODA-KU, TOKYO 100-8310, JAPAN www.MitsubishiElectric.com